Track: 2.3 mile(s) **Barber Motorsports Park**



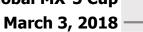
Report: **Lap Report** Session: MX-5 Cup Test Session 3 **Battery Tender Global MX-5 Cup** March 3, 2018

Lap Data for Car 01 - Reger, Nikko

Lap	Time	Speed	Session Time	Lap TOD	TL
0	No Time	******	00:21:02	16:36:02	SFP
1	01:52.5909	73.541	00:22:54	16:37:55	SF
2	01:40.5293	82.364	00:24:35	16:39:35	SF
3	01:40.4786	82.406	00:26:15	16:41:16	SF
4	01:40.6669	82.251	00:27:56	16:42:56	SF
5	01:40.2453	82.597	00:29:36	16:44:37	SF
6	03:08.6683	43.887	00:32:45	16:47:45	SFP
7	01:51.5122	74.252	00:34:36	16:49:37	SF
8	01:40.8347	82.115	00:36:17	16:51:18	SF
9	01:41.7458	81.379	00:37:59	16:52:59	SF
10	01:44.8805	78.947	00:39:44	16:54:44	SF

2.3 mile(s) Track: **Barber Motorsports Park**





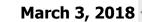


Lap Data for Car 03 - Harrison, Ashton

Lap	Time	Speed	Session Time	Lap TOD	TL	
0	No Time	*****	00:03:48	16:18:49	SFP	
1	01:55.4376	71.727	00:05:44	16:20:44	SF	
2	01:43.0184	80.374	00:07:27	16:22:27	SF	
3	01:43.2932	80.160	00:09:10	16:24:10	SF	
4	01:42.4497	80.820	00:10:52	16:25:53	SF	
5	01:41.8527	81.294	00:12:34	16:27:35	SF	
6	01:43.6505	79.884	00:14:18	16:29:18	SF	
7	01:42.7679	80.570	00:16:01	16:31:01	SF	
8	01:42.7643	80.573	00:17:43	16:32:44	SF	
9	01:50.2406	75.108	00:19:34	16:34:34	SF	
10	01:41.9202	81.240	00:21:16	16:36:16	SF	
11	01:42.9244	80.447	00:22:59	16:37:59	SF	
12	01:42.1611	81.048	00:24:41	16:39:41	SF	
13	01:42.7162	80.610	00:26:23	16:41:24	SF	
14	01:42.8750	80.486	00:28:06	16:43:07	SF	
15	01:42.6121	80.692	00:29:49	16:44:49	SF	
16	01:42.4639	80.809	00:31:31	16:46:32	SF	
17	01:41.8187	81.321	00:33:13	16:48:14	SF	
18	01:42.2386	80.987	00:34:55	16:49:56	SF	
19	01:41.5188	81.561	00:36:37	16:51:37	SF	
20	01:42.0743	81.117	00:38:19	16:53:19	SF	
21	01:41.7538	81.373	00:40:01	16:55:01	SF	
22	01:43.7313	79.822	00:41:45	16:56:45	SF	

2.3 mile(s) Track: **Barber Motorsports Park**







Lap Data for Car 12 - Globe, Michael (R)

Lap	Time	Speed	Session Time	Lap TOD	TL	
0	No Time	*****	00:09:20	16:24:21	SFP	
1	01:58.1858	70.059	00:11:19	16:26:19	SF	
2	01:46.7947	77.532	00:13:05	16:28:06	SF	
3	01:46.6424	77.643	00:14:52	16:29:53	SF	
4	01:47.9741	76.685	00:16:40	16:31:41	SF	
5	01:47.8266	76.790	00:18:28	16:33:28	SF	
6	01:50.5531	74.896	00:20:18	16:35:19	SF	
7	01:47.1106	77.303	00:22:06	16:37:06	SF	
8	01:46.7578	77.559	00:23:52	16:38:53	SF	
9	01:47.8139	76.799	00:25:40	16:40:41	SF	
10	01:45.7128	78.325	00:27:26	16:42:26	SF	
11	01:46.4189	77.806	00:29:12	16:44:13	SF	
12	01:47.7570	76.840	00:30:60	16:46:00	SF	
13	01:47.5088	77.017	00:32:48	16:47:48	SF	

2.3 mile(s) Track: **Barber Motorsports Park**





Lap Data for Car 13 - Noaker, Robert (R)

Lap	Time	Speed	Session Time	Lap TOD	TL	
0	No Time	*****	00:02:09	16:17:10	SFP	
1	01:58.1873	70.058	00:04:07	16:19:08	SF	
2	01:45.0149	78.846	00:05:52	16:20:53	SF	
3	01:43.9958	79.619	00:07:36	16:22:37	SF	
4	01:43.8718	79.714	00:09:20	16:24:21	SF	
5	01:44.0891	79.547	00:11:04	16:26:05	SF	
6	01:43.2951	80.159	00:12:48	16:27:48	SF	
7	01:43.4856	80.011	00:14:31	16:29:32	SF	
8	01:43.6046	79.919	00:16:15	16:31:15	SF	
9	01:44.8710	78.954	00:17:60	16:33:00	SF	
10	06:05.7865	22.636	00:24:05	16:39:06	SFP	
11	02:15.7896	60.977	00:26:21	16:41:22	SF	
12	01:43.4620	80.029	00:28:05	16:43:05	SF	
13	01:44.8999	78.932	00:29:50	16:44:50	SF	
14	01:43.9580	79.648	00:31:34	16:46:34	SF	
15	01:44.3809	79.325	00:33:18	16:48:18	SF	
16	01:42.6092	80.695	00:35:01	16:50:01	SF	
17	01:42.7910	80.552	00:36:43	16:51:44	SF	
18	01:42.6437	80.667	00:38:26	16:53:26	SF	
19	01:43.4142	80.066	00:40:09	16:55:10	SF	
20	01:43.9418	79.660	00:41:53	16:56:54	SF	
21	01:46.3814	77.833	00:43:40	16:58:40	SF	
22	01:44.6450	79.125	00:45:24	17:00:25	SF	

2.3 mile(s) Track: **Barber Motorsports Park**



Lap Report Session: MX-5 Cup Test Session 3 **Battery Tender Global MX-5 Cup** March 3, 2018

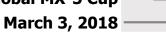
Lap Data for Car 14 - Kimball, Kyle (R)

Report:

Lap	Time	Speed	Session Time	Lap TOD	TL
0	No Time	*****	00:02:14	16:17:14	SF
1	01:43.9493	79.654	00:03:58	16:18:58	SF
2	01:43.2839	80.167	00:05:41	16:20:41	SF
3	01:42.7372	80.594	00:07:24	16:22:24	SF
4	01:43.4865	80.010	00:09:07	16:24:08	SF
5	01:43.1351	80.283	00:10:50	16:25:51	SF
6	01:43.3483	80.117	00:12:34	16:27:34	SF
7	01:42.8702	80.490	00:14:16	16:29:17	SF
8	01:43.3138	80.144	00:15:60	16:31:00	SF
9	01:42.7931	80.550	00:17:43	16:32:43	SF
10	01:42.6285	80.679	00:19:25	16:34:26	SF
11	01:44.1110	79.531	00:21:09	16:36:10	SF
12	01:42.8518	80.504	00:22:52	16:37:53	SF
13	01:42.7445	80.588	00:24:35	16:39:35	SF
14	01:43.6401	79.892	00:26:18	16:41:19	SF
15	01:43.2260	80.212	00:28:02	16:43:02	SF
16	01:42.9861	80.399	00:29:45	16:44:45	SF
17	01:42.9585	80.421	00:31:28	16:46:28	SF
18	01:42.6933	80.628	00:33:10	16:48:11	SF
19	01:42.4091	80.852	00:34:53	16:49:53	SF
20	01:42.8363	80.516	00:36:36	16:51:36	SF
21	01:42.6779	80.641	00:38:18	16:53:19	SF
22	01:43.1966	80.235	00:40:01	16:55:02	SF
23	01:42.5511	80.740	00:41:44	16:56:44	SF
24	01:42.6079	80.696	00:43:27	16:58:27	SF

2.3 mile(s) Track: **Barber Motorsports Park**







Lap Data for Car 17 - Lukazik, Albert (R)

Lap	Time	Speed	Session Time	Lap TOD	TL	
0	No Time	*****	00:02:08	16:17:08	SFP	
1	02:06.4483	65.481	00:04:14	16:19:15	SF	
2	01:53.2694	73.100	00:06:08	16:21:08	SF	
3	01:54.6589	72.214	00:08:02	16:23:03	SF	
4	01:54.2593	72.467	00:09:57	16:24:57	SF	
5	01:53.4740	72.968	00:11:50	16:26:50	SF	
6	01:52.3817	73.677	00:13:42	16:28:43	SF	
7	01:53.0131	73.266	00:15:35	16:30:36	SF	
8	01:51.9621	73.954	00:17:27	16:32:28	SF	
9	01:53.4806	72.964	00:19:21	16:34:21	SF	
10	01:52.1704	73.816	00:21:13	16:36:13	SF	
11	01:54.1299	72.549	00:23:07	16:38:08	SF	
12	01:51.9354	73.971	00:24:59	16:39:60	SF	
13	01:51.8203	74.047	00:26:51	16:41:51	SF	
14	01:51.0165	74.584	00:28:42	16:43:42	SF	
15	01:50.0123	75.264	00:30:32	16:45:32	SF	
16	03:41.4544	37.389	00:34:13	16:49:14	SFP	
17	01:59.3120	69.398	00:36:13	16:51:13	SF	
18	01:54.6020	72.250	00:38:07	16:53:08	SF	
19	01:53.3458	73.051	00:40:01	16:55:01	SF	
20	01:55.7581	71.528	00:41:56	16:56:57	SF	
21	01:51.5097	74.254	00:43:48	16:58:48	SF	
22	01:50.6860	74.806	00:45:39	17:00:39	SF	

Track: 2.3 mile(s) **Barber Motorsports Park**





Lap Data for Car 20 - Palermo, Hernan

Lap	Time	Speed	Session Time	Lap TOD	TL
0	No Time	*****	00:08:26	16:23:26	SFP
1	01:53.7271	72.806	00:10:19	16:25:20	SF
2	01:42.8832	80.480	00:12:02	16:27:03	SF
3	01:41.3921	81.663	00:13:44	16:28:44	SF
4	01:42.5410	80.748	00:15:26	16:30:27	SF
5	01:41.0657	81.927	00:17:07	16:32:08	SF
6	03:55.1257	35.215	00:21:02	16:36:03	SFP
7	01:52.0500	73.896	00:22:55	16:37:55	SF
8	01:41.1589	81.851	00:24:36	16:39:36	SF
9	02:54.9279	47.334	00:27:31	16:42:31	SFP
10	01:48.5109	76.306	00:29:19	16:44:20	SF
11	01:41.1617	81.849	00:31:00	16:46:01	SF
12	03:26.1837	40.158	00:34:26	16:49:27	SFP
13	01:52.0758	73.879	00:36:19	16:51:19	SF
14	01:41.4208	81.640	00:37:60	16:53:00	SF
15	01:43.2720	80.177	00:39:43	16:54:44	SF

2.3 mile(s) Track: **Barber Motorsports Park**



Report: **Lap Report** Session: MX-5 Cup Test Session 3 **Battery Tender Global MX-5 Cup** March 3, 2018

Lap Data for Car 27 - Cugliari, Steven (R)

Lap	Time	Speed	Session Time	Lap TOD	TL
0	No Time	*****	00:03:55	16:18:56	SFP
1	02:02.0792	67.825	00:05:57	16:20:58	SF
2	01:47.6388	76.924	00:07:45	16:22:45	SF
3	01:48.2022	76.523	00:09:33	16:24:34	SF
4	01:45.9210	78.171	00:11:19	16:26:20	SF
5	01:48.0686	76.618	00:13:07	16:28:08	SF
6	01:45.3747	78.577	00:14:53	16:29:53	SF
7	01:50.4727	74.951	00:16:43	16:31:43	SF
8	01:46.0695	78.062	00:18:29	16:33:30	SF
9	01:48.7704	76.124	00:20:18	16:35:18	SF
10	01:44.2522	79.423	00:22:02	16:37:03	SF
11	06:06.5200	22.591	00:28:09	16:43:09	SFP
12	01:54.0040	72.629	00:30:03	16:45:03	SF
13	01:44.8212	78.992	00:31:47	16:46:48	SF
14	01:45.2498	78.670	00:33:33	16:48:33	SF
15	01:44.2225	79.445	00:35:17	16:50:17	SF
16	01:46.8647	77.481	00:37:04	16:52:04	SF
17	01:45.9051	78.183	00:38:50	16:53:50	SF
18	01:44.2678	79.411	00:40:34	16:55:34	SF
19	01:44.8608	78.962	00:42:19	16:57:19	SF
20	01:46.3150	77.882	00:44:05	16:59:06	SF
21	01:45.6973	78.337	00:45:51	17:00:51	SF

19

20

01:42.7921

01:41.3062

80.551

81.732

2.3 mile(s) Track: **Barber Motorsports Park**





Session: MX-5 Cup Test Session 3 March 3, 2018

Lap Data for Car	28 - Stout,	Robert					Best Lap
	Lap	Time	Speed	Session Time	Lap TOD	TL	•
	0	No Time	*****	00:00:20	16:15:20	SFP	
	1	02:03.3265	67.139	00:02:23	16:17:24	SF	
	2	01:42.5175	80.767	00:04:06	16:19:06	SF	
	3	01:41.7031	81.413	00:05:47	16:20:48	SF	
	4	01:41.0592	81.932	00:07:28	16:22:29	SF	
	5	01:46.1050	78.036	00:09:15	16:24:15	SF	
	6	01:41.4253	81.636	00:10:56	16:25:56	SF	
	7	05:08.7492	26.818	00:16:05	16:31:05	SFP	
	8	02:25.2319	57.012	00:18:30	16:33:30	SF	
	9	01:44.7682	79.032	00:20:15	16:35:15	SF	
	10	01:41.4673	81.603	00:21:56	16:36:57	SF	
	11	01:41.2578	81.771	00:23:37	16:38:38	SF	
	12	03:08.8933	43.834	00:26:46	16:41:47	SFP	
	13	02:06.5995	65.403	00:28:53	16:43:53	SF	
	14	01:41.3592	81.690	00:30:34	16:45:35	SF	
	15	01:42.9227	80.449	00:32:17	16:47:18	SF	
	16	01:41.4892	81.585	00:33:59	16:48:59	SF	
	17	01:41.5545	81.533	00:35:40	16:50:41	SF	
	18	01:45.4417	78.527	00:37:26	16:52:26	SF	

00:39:08

00:40:50

16:54:09

16:55:50

SF

SF

2.3 mile(s) Track: **Barber Motorsports Park**





MX-5 Cup Test Session 3 **Session:** March 3, 2018

Lap Data for Ca	r 29 - Bicker	rs, Joey					Best La
	Lap	Time	Speed	Session Time	Lap TOD	TL	•
	0	No Time	******	00:01:20	16:16:21	SFP	
	1	01:53.3400	73.055	00:03:13	16:18:14	SF	
	2	01:42.2415	80.985	00:04:56	16:19:56	SF	
	3	01:42.8009	80.544	00:06:39	16:21:39	SF	
	4	01:41.5275	81.554	00:08:20	16:23:20	SF	
	5	01:41.3602	81.689	00:10:01	16:25:02	SF	
	6	01:42.3214	80.921	00:11:44	16:26:44	SF	
	7	01:41.1332	81.872	00:13:25	16:28:25	SF	
	8	01:41.0371	81.950	00:15:06	16:30:06	SF	
	9	01:41.0610	81.931	00:16:47	16:31:47	SF	
	10	01:44.4567	79.267	00:18:31	16:33:32	SF	
	11	01:54.0594	72.594	00:20:25	16:35:26	SF	
	12	01:54.8842	72.073	00:22:20	16:37:21	SF	
	13	01:40.9435	82.026	00:24:01	16:39:02	SF	
	14	01:40.6081	82.300	00:25:42	16:40:42	SF	
	15	02:01.1246	68.359	00:27:43	16:42:43	SF	
	16	01:40.9225	82.043	00:29:24	16:44:24	SF	
	17	01:41.1468	81.861	00:31:05	16:46:06	SF	
	18	04:58.4262	27.746	00:36:04	16:51:04	SFP	
	19	02:07.3692	65.008	00:38:11	16:53:11	SF	
	20	01:44.7442	79.050	00:39:56	16:54:56	SF	
	21	01:40.8501	82.102	00:41:36	16:56:37	SF	
	22	01:41.2668	81.764	00:43:18	16:58:18	SF	

00:45:12

17:00:12

SF

23

01:54.1015

72.567

Track: 2.3 mile(s) **Barber Motorsports Park**



Session: MX-5 Cup Test Session 3

Lap Report

Battery Tender Global MX-5 Cup March 3, 2018

Lap D	ata for	Car 3	31 - L	_eal,⊺	Brooks	(R)
-------	---------	-------	--------	--------	--------	-----

Report:

Lap	Time	Speed	Session Time	Lap TOD	TL
0	No Time	*****	00:14:06	16:29:07	SFP
1	02:08.1153	64.629	00:16:14	16:31:15	SF
2	01:48.4334	76.360	00:18:03	16:33:03	SF
3	01:48.8067	76.098	00:19:51	16:34:52	SF
4	01:46.7368	77.574	00:21:38	16:36:39	SF
5	01:47.2355	77.213	00:23:25	16:38:26	SF
6	01:47.5223	77.007	00:25:13	16:40:13	SF
7	01:48.0376	76.640	00:27:01	16:42:01	SF
8	01:48.3351	76.430	00:28:49	16:43:50	SF
9	03:29.6719	39.490	00:32:19	16:47:19	SFP
10	02:00.0942	68.946	00:34:19	16:49:20	SF
11	01:51.5010	74.259	00:36:11	16:51:11	SF

2.3 mile(s) Track: **Barber Motorsports Park**





Lap Data for Car 33 - Bachoura, Alex

Lap	Time	Speed	Session Time	Lap TOD	TL	
0	No Time	*****	00:06:09	16:21:10	SFP	
1	01:57.5754	70.423	00:08:07	16:23:07	SF	
2	01:45.1467	78.747	00:09:52	16:24:52	SF	
3	01:43.4659	80.026	00:11:35	16:26:36	SF	
4	01:42.3821	80.874	00:13:18	16:28:18	SF	
5	01:41.8928	81.262	00:14:60	16:30:00	SF	
6	01:41.9484	81.218	00:16:42	16:31:42	SF	
7	01:42.1560	81.053	00:18:24	16:33:24	SF	
8	01:42.6725	80.645	00:20:06	16:35:07	SF	
9	01:42.9733	80.409	00:21:49	16:36:50	SF	
10	01:41.9350	81.228	00:23:31	16:38:32	SF	
11	01:43.6277	79.901	00:25:15	16:40:15	SF	
12	02:49.8689	48.743	00:28:05	16:43:05	SFP	
13	01:48.9628	75.989	00:29:54	16:44:54	SF	
14	01:43.2579	80.188	00:31:37	16:46:37	SF	
15	01:43.8207	79.753	00:33:21	16:48:21	SF	
16	01:42.2892	80.947	00:35:03	16:50:04	SF	
17	01:42.0501	81.137	00:36:45	16:51:46	SF	
18	01:42.1708	81.041	00:38:27	16:53:28	SF	
19	01:42.2200	81.002	00:40:10	16:55:10	SF	
20	01:43.1690	80.257	00:41:53	16:56:53	SF	
21	02:16.0881	60.843	00:44:09	16:59:09	SF	

2.3 mile(s) Track: **Barber Motorsports Park**



Session: MX-5 Cup Test Session 3 **Battery Tender Global MX-5 Cup** March 3, 2018

Lap Data for Car 44 - Allison, Austin (R)

Lap Report

Report:

Lap	Time	Speed	Session Time	Lap TOD	TL
0	No Time	*****	00:00:15	16:15:16	SFP
1	01:53.8804	72.708	00:02:09	16:17:09	SF
2	01:43.4164	80.065	00:03:52	16:18:53	SF
3	01:42.8989	80.467	00:05:35	16:20:36	SF
4	01:42.6225	80.684	00:07:18	16:22:18	SF
5	01:42.4954	80.784	00:09:00	16:24:01	SF
6	01:42.3052	80.934	00:10:43	16:25:43	SF
7	01:42.8420	80.512	00:12:26	16:27:26	SF
8	01:41.5536	81.533	00:14:07	16:29:08	SF
9	01:42.9765	80.407	00:15:50	16:30:51	SF
10	01:44.5270	79.214	00:17:35	16:32:35	SF
11	01:44.7939	79.012	00:19:19	16:34:20	SF
12	01:43.2537	80.191	00:21:03	16:36:03	SF
13	01:42.7735	80.566	00:22:45	16:37:46	SF
14	01:42.6230	80.684	00:24:28	16:39:29	SF
15	01:42.5266	80.760	00:26:11	16:41:11	SF
16	01:42.8225	80.527	00:27:53	16:42:54	SF
17	01:42.5874	80.712	00:29:36	16:44:36	SF
18	01:42.6627	80.652	00:31:19	16:46:19	SF
19	01:43.0380	80.359	00:33:02	16:48:02	SF
20	01:42.0897	81.105	00:34:44	16:49:44	SF
21	01:42.4605	80.812	00:36:26	16:51:27	SF
22	01:42.8297	80.521	00:38:09	16:53:10	SF
23	01:43.6930	79.851	00:39:53	16:54:53	SF
24	01:42.6968	80.626	00:41:35	16:56:36	SF
25	01:43.1528	80.269	00:43:19	16:58:19	SF
26	01:42.5728	80.723	00:45:01	17:00:02	SF

2.3 mile(s) Track: **Barber Motorsports Park**



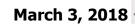


Lap Data for Car 48 - Lee, Zach

	Lap	Time	Speed	Session Time	Lap TOD	TL
	0 0	No Time	******	00:00:37	16:15:38	SFP
	1	01:56.0566	71.344	00:00:37	16:17:34	SF
	2	01:44.1794	71.344	00:04:17	16:19:18	SF
						SF
	3	01:43.9613	79.645	00:06:01	16:21:02	_
	4	01:43.8746	79.711	00:07:45	16:22:46	SF
	5	01:44.4244	79.292	00:09:30	16:24:30	SF
	6	02:10.9417	63.234	00:11:41	16:26:41	SFP
	7	01:52.1909	73.803	00:13:33	16:28:33	SF
	8	01:54.5147	72.305	00:15:27	16:30:28	SF
	9	01:42.8401	80.513	00:17:10	16:32:11	SF
İ	10	01:44.3048	79.383	00:18:55	16:33:55	SF
Ì	11	01:43.7362	79.818	00:20:38	16:35:39	SF
İ	12	01:47.1325	77.287	00:22:25	16:37:26	SF
ı	13	02:02.5946	67.540	00:24:28	16:39:28	SFP
	14	01:51.5303	74.240	00:26:20	16:41:20	SF
l	15	01:42.6721	80.645	00:28:02	16:43:03	SF
l	16	01:43.4496	80.039	00:29:46	16:44:46	SF
l	17	01:43.1553	80.267	00:31:29	16:46:29	SF
	18	01:42.6671	80.649	00:33:11	16:48:12	SF
	19	03:39.5938	37.706	00:36:51	16:51:52	SFP
	20	01:54.7701	72.144	00:38:46	16:53:46	SF
	21	01:43.0525	80.347	00:40:29	16:55:29	SF
	22	01:43.2448	80.198	00:42:12	16:57:13	SF
	23	01:43.4393	80.047	00:43:56	16:58:56	SF
	24	01:45.3229	78.615	00:45:41	17:00:41	SF

2.3 mile(s) Track: **Barber Motorsports Park**







Lap Data for Car 55 - Gibaut, Michael

Lap	Time	Speed	Session Time	Lap TOD	TL	
0	No Time	*****	00:02:50	16:17:50	SFP	
1	02:04.2177	66.657	00:04:54	16:19:54	SF	
2	01:49.4328	75.663	00:06:43	16:21:44	SF	
3	01:48.0164	76.655	00:08:31	16:23:32	SF	
4	01:47.3778	77.111	00:10:19	16:25:19	SF	
5	01:46.8052	77.524	00:12:06	16:27:06	SF	
6	01:50.0910	75.211	00:13:56	16:28:56	SF	
7	01:46.7245	77.583	00:15:42	16:30:43	SF	
8	01:53.5512	72.919	00:17:36	16:32:36	SF	
9	03:43.1006	37.113	00:21:19	16:36:19	SFP	
10	02:01.2958	68.263	00:23:20	16:38:21	SF	
11	01:48.9236	76.017	00:25:09	16:40:10	SF	
12	01:47.4636	77.049	00:26:57	16:41:57	SF	
13	01:48.1835	76.537	00:28:45	16:43:45	SF	
14	01:48.2071	76.520	00:30:33	16:45:34	SF	
15	01:52.7038	73.467	00:32:26	16:47:26	SF	
16	01:48.9708	75.984	00:34:15	16:49:15	SF	
17	01:48.6525	76.206	00:36:03	16:51:04	SF	
18	01:51.1217	74.513	00:37:55	16:52:55	SF	
19	01:52.8967	73.341	00:39:47	16:54:48	SF	

2.3 mile(s) Track: **Barber Motorsports Park**





Lap Data for Car 7 - Foley, Robby

Lap	Time	Speed	Session Time	Lap TOD	TL
0	No Time	*****	00:00:17	16:15:17	SFP
1	01:53.5550	72.916	00:02:11	16:17:11	SF
2	01:41.9758	81.196	00:03:53	16:18:53	SF
3	01:44.4913	79.241	00:05:37	16:20:37	SF
4	01:41.1456	81.862	00:07:18	16:22:19	SF
5	01:43.8350	79.742	00:09:02	16:24:02	SF
6	01:41.0116	81.971	00:10:43	16:25:43	SF
7	01:42.2261	80.997	00:12:25	16:27:26	SF
8	01:41.1939	81.823	00:14:06	16:29:07	SF
9	01:42.0065	81.171	00:15:48	16:30:49	SF
10	01:45.0137	78.847	00:17:33	16:32:34	SF
11	01:45.7732	78.281	00:19:19	16:34:20	SF
12	01:45.3622	78.586	00:21:05	16:36:05	SF
13	01:41.0415	81.947	00:22:46	16:37:46	SF
14	01:44.5664	79.184	00:24:30	16:39:31	SF
15	01:41.1223	81.881	00:26:11	16:41:12	SF
16	01:42.2419	80.984	00:27:54	16:42:54	SF
17	01:44.5115	79.226	00:29:38	16:44:39	SF
18	01:41.2996	81.738	00:31:19	16:46:20	SF
19	01:41.7864	81.347	00:33:01	16:48:02	SF
20	01:41.8981	81.258	00:34:43	16:49:44	SF
21	01:42.7508	80.583	00:36:26	16:51:26	SF
22	01:42.7144	80.612	00:38:08	16:53:09	SF
23	01:43.9701	79.638	00:39:52	16:54:53	SF
24	01:43.5438	79.966	00:41:36	16:56:36	SF
25	01:43.2247	80.213	00:43:19	16:58:20	SF
26	01:43.2120	80.223	00:45:02	17:00:03	SF

2.3 mile(s) Track: **Barber Motorsports Park**







Lap Data for Car 71 - Koskinen, Matt

Lap	Time	Speed	Session Time	Lap TOD	TL
0	No Time	*****	00:09:18	16:24:18	SFP
1	01:57.4573	70.494	00:11:15	16:26:15	SF
2	01:43.3102	80.147	00:12:58	16:27:59	SF
3	01:42.3986	80.860	00:14:41	16:29:41	SF
4	01:43.8881	79.701	00:16:25	16:31:25	SF
5	05:35.4178	24.686	00:21:60	16:37:00	SFP
6	01:53.0762	73.225	00:23:53	16:38:54	SF
7	01:44.8799	78.947	00:25:38	16:40:38	SF
8	01:43.4491	80.039	00:27:21	16:42:22	SF
9	01:43.6486	79.885	00:29:05	16:44:06	SF
10	03:54.8761	35.253	00:32:60	16:48:00	SFP
11	01:52.3538	73.696	00:34:52	16:49:53	SF
12	01:44.2944	79.391	00:36:37	16:51:37	SF
13	01:43.8402	79.738	00:38:20	16:53:21	SF
14	01:43.0464	80.352	00:40:03	16:55:04	SF
15	01:44.9772	78.874	00:41:48	16:56:49	SF
16	01:45.1147	78.771	00:43:34	16:58:34	SF

2.3 mile(s) Track: **Barber Motorsports Park**





Lap Data for Car 73 - Belluardo, Charlie (R)

Lap	Time	Speed	Session Time	Lap TOD	TL	
0	No Time	*****	00:07:11	16:22:11	SFP	
1	01:59.1176	69.511	00:09:10	16:24:10	SF	
2	01:46.0627	78.067	00:10:56	16:25:56	SF	
3	01:44.3326	79.362	00:12:40	16:27:41	SF	
4	01:44.9427	78.900	00:14:25	16:29:26	SF	
5	01:45.0342	78.831	00:16:10	16:31:11	SF	
6	01:44.5663	79.184	00:17:55	16:32:55	SF	
7	01:44.4931	79.240	00:19:39	16:34:40	SF	
8	01:44.1775	79.480	00:21:23	16:36:24	SF	
9	01:44.0661	79.565	00:23:08	16:38:08	SF	
10	01:44.9375	78.904	00:24:52	16:39:53	SF	
11	01:45.0116	78.848	00:26:37	16:41:38	SF	
12	01:43.9175	79.679	00:28:21	16:43:22	SF	
13	01:44.3269	79.366	00:30:06	16:45:06	SF	
14	01:43.9761	79.634	00:31:50	16:46:50	SF	
15	01:44.0547	79.574	00:33:34	16:48:34	SF	
16	01:43.7379	79.817	00:35:18	16:50:18	SF	
17	01:45.9488	78.151	00:37:03	16:52:04	SF	
18	01:43.9760	79.634	00:38:47	16:53:48	SF	
19	01:43.8965	79.695	00:40:31	16:55:32	SF	
20	01:43.3191	80.140	00:42:15	16:57:15	SF	

Track: 2.3 mile(s) **Barber Motorsports Park**





Lap Data for Car 76 - Hall, Ryan (R)

Lap	Time	Speed	Session Time	Lap TOD	TL
0	No Time	*****	00:02:03	16:17:04	SFP
1	01:59.1985	69.464	00:04:02	16:19:03	SF
2	01:43.4714	80.022	00:05:46	16:20:46	SF
3	01:42.1599	81.049	00:07:28	16:22:28	SF
4	01:42.3871	80.870	00:09:10	16:24:11	SF
5	01:43.1369	80.282	00:10:54	16:25:54	SF
6	01:41.7949	81.340	00:12:35	16:27:36	SF
7	01:42.2749	80.958	00:14:18	16:29:18	SF
8	01:42.6834	80.636	00:16:00	16:31:01	SF
9	01:42.8516	80.504	00:17:43	16:32:44	SF
10	01:50.1988	75.137	00:19:33	16:34:34	SF
11	01:41.9199	81.240	00:21:15	16:36:16	SF
12	01:42.8480	80.507	00:22:58	16:37:59	SF
13	01:42.1587	81.050	00:24:40	16:39:41	SF
14	01:42.4332	80.833	00:26:23	16:41:23	SF
15	01:42.5856	80.713	00:28:05	16:43:06	SF
16	01:42.1801	81.033	00:29:47	16:44:48	SF
17	01:42.9589	80.420	00:31:30	16:46:31	SF
18	01:41.8351	81.308	00:33:12	16:48:13	SF
19	01:43.7341	79.819	00:34:56	16:49:56	SF
20	01:41.6937	81.421	00:36:38	16:51:38	SF

2.3 mile(s) Track: **Barber Motorsports Park**







Lap Data for Car 82 - Faulkner, Nigel

Lap	Time	Speed	Session Time	Lap TOD	TL	
0	No Time	*****	00:00:24	16:15:25	SFP	
1	02:04.7683	66.363	00:02:29	16:17:29	SF	
2	01:50.6085	74.859	00:04:19	16:19:20	SF	
3	01:48.7185	76.160	00:06:08	16:21:09	SF	
4	01:51.5222	74.245	00:07:60	16:23:00	SF	
5	01:49.6535	75.511	00:09:49	16:24:50	SF	
6	01:50.4445	74.970	00:11:40	16:26:40	SF	
7	01:48.3833	76.396	00:13:28	16:28:29	SF	
8	01:50.3769	75.016	00:15:19	16:30:19	SF	
9	01:48.7368	76.147	00:17:07	16:32:08	SF	
10	01:47.8093	76.802	00:18:55	16:33:56	SF	
11	01:46.7744	77.547	00:20:42	16:35:42	SF	
12	01:47.5100	77.016	00:22:29	16:37:30	SF	
13	01:47.4756	77.041	00:24:17	16:39:17	SF	
14	03:24.1744	40.554	00:27:41	16:42:42	SFP	
15	02:03.4993	67.045	00:29:45	16:44:45	SF	
16	01:48.8144	76.093	00:31:33	16:46:34	SF	
17	03:54.7884	35.266	00:35:28	16:50:29	SFP	
18	01:57.4576	70.494	00:37:26	16:52:26	SF	
19	01:52.0982	73.864	00:39:18	16:54:18	SF	

2.3 mile(s) Track: **Barber Motorsports Park**



Session: MX-5 Cup Test Session 3

Lap Report

Battery Tender Global MX-5 Cup March 3, 2018

Lap Data for Car 87 - Rollan, Selin (R)

Report:

Best Lap

reserve in <u>BFGoodrich</u>

Lap	Time	Speed	Session Time	Lap TOD	TL	
0	No Time	*****	00:03:50	16:18:51	SFP	
1	01:53.4850	72.961	00:05:44	16:20:44	SF	
2	01:43.0442	80.354	00:07:27	16:22:27	SF	
3	01:43.1109	80.302	00:09:10	16:24:11	SF	
4	01:42.5687	80.726	00:10:53	16:25:53	SF	
5	01:41.9943	81.181	00:12:35	16:27:35	SF	
6	01:42.0119	81.167	00:14:17	16:29:17	SF	
7	01:42.6948	80.627	00:15:59	16:30:60	SF	
8	01:42.7457	80.587	00:17:42	16:32:43	SF	
9	01:50.3967	75.002	00:19:32	16:34:33	SF	
10	01:42.2011	81.017	00:21:15	16:36:15	SF	
11	01:42.7659	80.571	00:22:57	16:37:58	SF	
12	01:42.4507	80.819	00:24:40	16:39:40	SF	
13	01:43.0969	80.313	00:26:23	16:41:23	SF	
14	01:42.9371	80.437	00:28:06	16:43:06	SF	
15	01:44.0006	79.615	00:29:50	16:44:50	SF	
16	01:43.3391	80.125	00:31:33	16:46:34	SF	
17	01:44.0495	79.578	00:33:17	16:48:18	SF	
18	01:42.5512	80.740	00:34:60	16:50:00	SF	
19	01:42.1731	81.039	00:36:42	16:51:43	SF	
20	01:42.8672	80.492	00:38:25	16:53:25	SF	
21	01:42.9842	80.401	00:40:08	16:55:08	SF	
22	01:42.4931	80.786	00:41:50	16:56:51	SF	
23	01:42.5301	80.757	00:43:33	16:58:33	SF	
24	01:42.3261	80.918	00:45:15	17:00:16	SF	